

RESEARCH ARTICLE II

Bioprospecting Halophytes for Reclamation of Paper and Pulp Mill Effluent Irrigated Soil

Joseph Ezra John¹, Thangavel P^{1*}, Maheswari M¹, Balasubramanian G¹, Kalaiselvi T² and Kokiladevi E³

1*Department of Environmental Sciences, Tamil Nadu Agricultural University, Coimbatore

ABSTRACT

Paper and pulp mills use a huge quantity of water in the manufacturing process and release a substantial quantity of salts in the effluent. The use of industrial effluents for irrigating crops due to the nutrient content in arid zones is under practice. The long-term use of paper and pulp mill effluent as a source of irrigation accumulates salts in the soil surface and rhizospheric zone. In this study, halophytes, namely Sesuvium portulacastrum, Salicornia brachiata, and Suaeda maritima were evaluated for their phytodesalination potential in paper and pulp mill effluent irrigated soil. Among these Sesuvium portulacastrum recorded the highest dry matter production (8.21 g pot-1), and the sodium accumulation was 6.7% greater than S. brachiata on 120th day. Furthermore, the soil EC was also 7.7% lower in pots cultivated with S. portulacastrum than pots cultivated with S. brachiata. Hence, Sesuvium portulacastrum could effectively be used to phytodesalinate saline soils and ensure the sustainable cultivation of crops using paper and pulp mill effluent.

Received : 05^{th} January, 2022

Revised: 20th January, 2022

Revised: 03rd February, 2022 Accepted: 10th February, 2022

Keywords: Halophytes; Phytodesalination; Salinity; Effluent irrigation

INTRODUCTION

India has a sound base in several core industries. metals, chemicals, petroleum products, fertilizers, textiles, pulp and paper among which the pulp and paper industries are economically vital (Singh et al., 2013) and is third most water-intensive industry worldwide. Paper mill treated effluent often has a high sodium concentration which deteriorate physical and chemical characteristics of soil (Kumar and Chopra, 2012). Irrigation with this treated effluent for long duration results in a significant salt buildup in the rhizosphere and higher salinity and exchangeable sodium levels (Balusamy et al., 2019). In India, the land affected with saline, sodic, and saline-sodicity was 3.26, 4.12 and 4.62 million ha, respectively (Kumar and Thiyageshwari, 2018). The salinity and sodicity reclamation process is unceasing due to the high cost and time-consuming techniques. Salinity has an initial osmotic and an

ionic effect on plants, limiting their ability to absorb water and micronutrients (Leogrande and Vitti, 2019). The use of halophytes in saline agriculture has been explored since the early 21st century. Hence more research for an ecologically appropriate halophyte with multiple uses and efficient cultivation in a wide range of climatic conditions is the key to a sustainable future. Sesuvium portulacastrum, a halophyte, has succulent leaves that sequester excess Na⁺ in the vacuole and allow it to thrive in a saline environment (Lokhande et al., 2013). This halophyte is a salt accumulator, capable of growing profusely at 100-400 mM NaCl and tolerating up to 1,000 mM NaCl without toxicity to the leaves (Messedi et al., 2004). Salicornia brachiata of Chenopodiaceae family Suaeda maritima (L.) of Amaranthaceae family are annual halophytes predominantly found in the Pichavaram mangroves of Tamil Nadu (Benjamin et al., 2020) and grows

²Department of Agricultural Microbiology, Tamil Nadu Agricultural University, Coimbatore

³Department of Agricultural Biotechnology, Tamil Nadu Agricultural University, Coimbatore



well at 200 mM NaCl salt concentration. *Salicornia brachiata* is a leafless annual succulent with a dry weight of 30–40% sodium chloride (Sharma *et al.*, 2010). To exploit these unique characteristics, a pot culture experiment with coastal halophytes was conducted to assess their potential for phytodesalinisation of paper and pulp mill effluent irrigated soil.

MATERIAL AND METHODS Experimental setup

Sesuvium portulacastrum, Suaeda maritima, and Salicornia brachiata were collected from halophyte germplasm, MSSRF (M.S. Swaminathan Research Foundation), Vedaranyam, India (Figure 1.). The halophytes were propagated through vegetative methods except for Suaeda maritima, which was propagated through seeds. A 15 day old propagated seedlings with an initial fresh weight of 1.5 - 2.5 g were used for the pot experiment. The Sesuvium portulacastrum and Salicornia brachiata were propagated as cuttings of 5 - 7 cm length with 2 internodes. The soil for the experiment was collected from Pandipalayam village, Karur district, Tamil Nadu, India (11°01'24.9"N and 77°59'59.3"E), a long term paper and pulp mill effluent irrigated soil. The initial soil was slightly alkaline with pH at 8.25 and Electrical Conductivity (EC) at 2.31 dS m⁻¹. The soil organic carbon content was about 0.32 percent. Paper and pulp mill effluent of alkaline pH ranging from 7.20 - 8.32 and electrical conductivity of 2.1 -3.1 dS m⁻¹ was used for irrigation. The cations like calcium, magnesium, and sodium were also present in the effluent at the range of 203 - 258, 48 - 60.2, and 320 - 385 mg L⁻¹, respectively. Since the effluent also contains nutrients (Sharma, Tripathi and Chandra, 2020) no additional nutrients were supplied during the experiment. The pots were irrigated once in three days to field capacity and maintained weed-free throughout the experimental period.

Sample collection and analysis

Soil samples were collected and analyzed every 30 days after planting up to the 120^{th} day. The plant samples were collected after 120 days, oven-dried at 70 °C, and ground into a fine powder. Plant samples (0.5 g) were digested with 13 mL nitric acid and 2 mL $\rm H_2O_2$ using a microwave digestion unit (Ethos Easy, Milestone Srl, Italy) (Ximénez-Embún *et al.*, 2002). The concentration of ions was measured using MP-AES (MP-AES, Agilent Technologies, United States). The EC in soil was estimated by saturation paste

extract (Rhoades *et al.*, 1989). Phyto desalination potential of halophyte is determined by the following equation Eqn. 1

Phytodesalination Capacity = Na^+ concentration (%) x DMP (kg ha^{-1}) (1)

Statistical analysis

All the treatments were replicated five times and using SPSS 19.0 (Chicago, USA), a statistical software, and the collected data were evaluated using one-way analysis of variance (ANOVA). Duncan's tests were used to assess the significant difference at P 0.05. (Gerber et al., 1997).




Figure 1. Halophytes collected from the halophyte germplasm, MSSRF, Vedaranyam, India

a. Salicornia brachiata, b. Sesuvium portulacastrum, c. Suaeda maritima

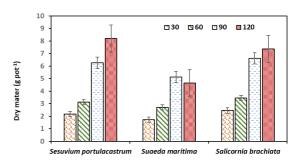


Figure 2. Dry matter production (g pot⁻¹) by halophytes in paper and pulp mill effluent irrigation

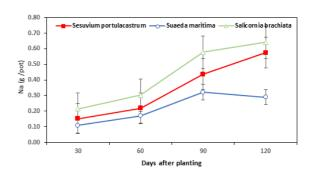


Figure 3. Sodium content in the biomass (mg g⁻¹) of halophytes at 30 days interval



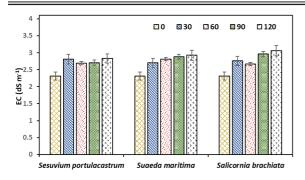


Figure 4. Reduction in soil EC due to phytodesalination of paper and pulp mill effluent irrigated soil using halophyte

RESULTS AND DISCUSSION Biomass production

Biomass production is an important character to evaluate the phytoremediation potential of the plants. It depends on the climate, soil condition, and stress (Lokhande et al., 2013). Under paper and pulp mill effluent irrigated soil, the highest dry matter production was recorded in S. portulacastrum (8.21 g pot⁻¹) followed by S. brachiata (7.16 g pot⁻¹) (Figure 2). However, the growth rate of S. maritima reduced after 60 days and started to shed its leaves; hence, the dry matter content decreased on 120th day. S. maritima, unlike the other two halophytes, requires sandy soil for its growth (observation during the survey) but paper and pulp mill effluent irrigated soil tend to accumulate organic content, reducing pores in the soil. This explains the reduced growth of S. maritima (Tesfai et al., 2002; Iniyalakshimi et al., 2019). Due to its perennial, succulent nature and fast growth, S. portulacastrum and S. brachiata can be harvested after 90 days (end of the vegetative stage), making this a viable option to remove salt at a faster rate compared to S. maritima. It also prevents the flowering and unsupervised dispersal of seeds.

Phytodesalination potential

The highest phytodesalination capacity was observed in S. portulacastrum, due to the high biomass and highest Na⁺ content (Figure 3). S. portulacastrum and S. brachiata accumulated 0.57 and 0.64 g pot⁻¹, respectively. When this observation is theoretically redressed for phytodesalination per hectare, it is, 140-150 kg Na, which is lower than the findings of (Sundararaj et al., 2014), where S. portulacastrum could remove 400 kg of NaCl from one hectare of saline soil. Similarly, S. brachiata

had the potential to remove 130 to 160 kg, which was also lower than the earlier reports (334 kg ha-1 of Na ions in its shoot) by (Sundararaj et al., 2014). However, the highest salt accumulation was recorded on 90th and 120th day in S. portulacastrum. Suaeda maritime was known to accumulate high salt content in the vacuoles, even up to 500 - 800 mM (Hasanuzzaman et al., 2014). On the other hand, its Na uptake potential was recorded as 0.29 g pot¹ in this study. The drop in Na⁺ concentration in S. maritima on 120th day shows the hindrance in growth due to paper and pulp mill effluent irrigation. Hence, cultivation and harvest of the halophytes, S. portulacastrum and S. brachiata could effectively reduce the soil Na+ content below toxic levels (EPA, 2020). In addition, the application of amendments like gypsum and farmyard manure to release the Na⁺ bound to the soil matrix may increase the potential of phytodesalination (Mahmoodabadi et al., 2013; Zoghdan and Ali, 2019).

Changes in Soil EC

The reclamation of saline soil by halophyte depends not only on the halophyte species but also on soil texture, contaminants, weather, water source, and availability of nutrients (Imadi et al., 2016). The initial EC of the soil was 2.31 dS m⁻¹ which is due to irrigation of paper and pulp mill effluent for long duration (Rezende et al., 2010). The soil EC significantly increased from 0th day to 120th day after planting (Figure 4). In correspondence to the Na⁺ uptake by the halophyte, the EC reduction is evident after 60 days of planting in the soil with S. portulacastrum and S. brachiata. This reduction in EC is positively correlated with the Na⁺ uptake by the S. portulacastrum (R2 = 9.65) and S. brachiata (R2 = 8.95). On the other hand, in spite of growth upto 90th day, the reduction of soil EC was not significant in S. maritima. The reduction in soil EC is more pronounced when applied with soil organic and inorganic amendments (Sadiq et al., 2007), which should be evaluated field level and biomass utilization after phytodesalination needs special attention.

CONCLUSION

Remediation using halophyte requires a choice of elite species with stable results. In this study, three halophytes were evaluated, of which S. portulacastrum had the highest biomass production with phytodesalination potential. Compared to the other two, S. portulacastrum serves



as a suitable phytoremediant of soils salinized by long-term irrigation of paper and pulp mill effluent and can be promoted for cultivation at industrial and farmer's scale.

Acknowledgment

The authors acknowledge the financial support provided by Tamil Nadu Newsprints and Papers Limited, Kagithapuram, Tamil Nadu, India.

Ethics statement

No specific permits were required for the described studies because no human or animal subjects were involved in this research.

Competing interests

There was no conflict of interest in the publication of this manuscript.

Conflict of interest

The authors here by declare no conflict of interest.

Consent for publication

All the authors agreed to publish the content.

Author contribution

Research grant – Dr. P. Thangavel, Dr. M. Maheswari; Conceptualization- Dr. P. Thangavel, Experiments- Mr. Joseph Ezra John, Guidance – Dr. G. Balasubramanian, Dr. T. Kalaiselvi, Dr. E. Kokiladevi; Writingoriginal draft-Mr. Joseph Ezra John, Dr. P. Thangavel; Reviewing & editing-Dr. P. Thangavel, Dr. M. Maheswari

REFERENCES

- Balusamy, A., Udayasoorian, C. and R. Jayabalakrishnan. 2019. Effect of subsurface drainage system on maize growth, yield and soil quality. *Int. J. Curr. Microbiol. App. Sci.*, 8(2): 1206-1215.
- Benjamin, J. J., Miras-Moreno, B., Araniti, F., Salehi, H., Bernardo, L., Parida, A. and L. Lucini. 2020. Proteomics revealed distinct responses to salinity between the halophytes *Suaeda maritima* (L.) Dumort and *Salicornia brachiata* (Roxb). *Plants.*, 9(2): 227.
- EPA. 2020. Introduction to Phytoremediation. National Risk Management Research Laboratory, Office of Research and Development, US Environmental Protection Agency.
- Gerber, S. B., Anderson, T. W., Finn, K. V., Voelkl, K. E.

- and J. D. Finn. 1997. The SPSS guide to the new statistical analysis of data: by TW Anderson and Jeremy D. Finn. Springer Science & Business Media.
- Hasanuzzaman, M., Nahar, K., Alam, M. M., Bhowmik, P. C., Hossain, M. A., Rahman, M. M., Prasad, M. N. V., Ozturk, M. and M. Fujita. 2014. Potential use of halophytes to remediate saline soils. *BioMed Research International*.
- Imadi, S. R., Shah, S. W., Kazi, A. G., Azooz, M. M. and P. Ahmad. 2016. Phytoremediation of saline soils for sustainable agricultural productivity. *Plant metal interaction.*, 455-468.
- Iniyalakshimi, B. R., Shanmugasundaram, R., Avudainayagam, S., Sebastian, S. P. and P. Thangavel. 2019. Evaluation of Sesuvium portulacastrum for the Phytodesalination of Soils Irrigated over a Long-Term Period with Paper Mill Effluent under Non-leaching Conditions. Int. J. Curr. Microbiol. App. Sci., 8(12): 880–893.
- Kumar, M. S. and S. Thiyageshwari. 2018. Performance of nano-gypsum on reclamation of sodic soil. *Int. J. Curr. Microbiol. App. Sci.*, 6: 56-62.
- Kumar, V. and A. K. Chopra. 2012. Effects of Paper Mill Effluent Irrigation on Agronomical Characteristics of *Vigna radiata* (L.) in Two Different Seasons. *Commun. Soil Sci. Plant Analysis.*, 43(16): 2142–2166.
- Leogrande, R. and C. Vitti. 2019. Use of organic amendments to reclaim saline and sodic soils: a review. *Arid. Land Res. Manag.*, 33(1): 1-21.
- Lokhande, V. H., Gor, B. K., Desai, N. S., Nikam, T. D. and P. Suprasanna. 2013. Sesuvium portulacastrum, a plant for drought, salt stress, sand fixation, food and phytoremediation. A review. Agron Sustain Dev., 33(2): 329-348.
- Lokhande, V. H., Nikam, T. D. and P. Suprasanna. 2009. Sesuvium portulacastrum (L.) a promising halophyte: cultivation, utilization and distribution in India. Genet. Resour. Crop Evol., 56(5): 741–747.
- Lokhande, V., Gor, B., Desai, N., Lokhande, V. H., Gor, B. K., Desai, N. S. and T. D. Nikam. 2013. Sesuvium portulacastrum, a plant for drought, salt stress, sand fixation, food and phytoremediation. A review. Agron Sustain Dev., 33(2): 329–348.
- Magwa, M. L., Gundidza, M., Gweru, N. and G. Humphrey. 2006. Chemical composition and biological activities of essential oil from the leaves of Sesuvium portulacastrum. J. Ethnopharmacol.,



103(1): 85-89.

- Mahmoodabadi, M., Yazdanpanah, N., Sinobas, L. R., Pazira, E. and A. Neshat. 2013. Reclamation of calcareous saline sodic soil with different amendments (I): Redistribution of soluble cations within the soil profile. *Agric. Water Manag.*, 120(1): 30–38.
- Messedi, D., Labidi, N., Grignon, C. and C. Abdelly. 2004. Limits imposed by salt to the growth of the halophyte Sesuvium portulacastrum. J. Plant. Nutr. Soil Sci., 167(6): 720-725.
- Ravindran, K. C., Venkatesan, K., Balakrishnan, V., Chellappan, K. P. and T. Balasubramanian. 2007. Restoration of saline land by halophytes for Indian soils. *Soil Biol. Biochem.*, 39(10): 2661–2664.
- Rezende, A. A. P., De Matos, A. T., Silva, C. M. and J. C. L. Neves. 2010. Irrigation of eucalyptus plantation using treated bleached kraft pulp mill effluent. *Water Sci. Technol.*, 62(9): 2150–2156.
- Rhoades, J. D., Manteghi, N. A., Shouse, P. J. and W. J. Alves. 1989. Soil electrical conductivity and soil salinity: New formulations and calibrations. *Soil Sci Soc Am J.*, 53(2): 433–439.
- Sadiq, M., Hassan, G., Mehdi, S. M., Hussain, N. and M. Jamil. 2007. Amelioration of saline-sodic soils with tillage implements and sulfuric acid application. *Pedosphere.*, 17(2): 182–190.
- Sharma, A., Gontia, I., Agarwal, P. K. and B. Jha. 2010. Accumulation of heavy metals and its biochemical responses in *Salicornia brachiata*, an extreme

- halophyte. Mar. Biol. Res., 6(5): 511-518.
- Sharma, P., Tripathi, S. and R. Chandra. 2020. Environmental Impacts of Pulp Paper Mill Effluent: Potential Source of Chromosomal Aberration and Phytotoxicity. *Int. J. Appl. Environ.*, 15(1): 77–92.
- Singh, P. K., Ladwani, K., Ladwani, K., Deshbhratar, P. B. and D. S. Ramteke. 2013. Impact of paper mill wastewater on soil properties and crop yield through lysimeter studies. *Environ. Technol.*, 34(5): 599-606.
- Sundararaj, R., Nagaraj, S. and R. Rengasamy. 2014. Assessment of NaCl Accumulation and Tolerance Potential of Sesuvium portulacastrum L. J. Acad. ind. Res., 2: 578.
- Tesfai, M. H., Dawod, V. and K. Abreba. 2002. Management of salt-affected soils in the NCEW "Shemshemia" irrigation scheme in the Upper Gash Valley of Eritrea. *Uniwersytet Śląski.*, 343–354.
- Ximénez-Embún, P., Rodríguez-Sanz, B., Madrid-Albarrán, Y. and C. Cámara. 2002. Uptake of heavy metals by lupin plants in artificially contaminated sand: Preliminary results. *J Environ Anal Chem.*, 82(11–12): 805–813.
- Zoghdan, M. and O. Ali. 2019. The Integrated Levels Impacts of Farmyard Manure with Phosphorus Fertilizers and Irrigation on Soil Properties and Wheat Productivity under Saline Soils in North Delta, Egypt. *Journal of Soil Sciences and Agricultural Engineering.*, 10(2): 123–131.